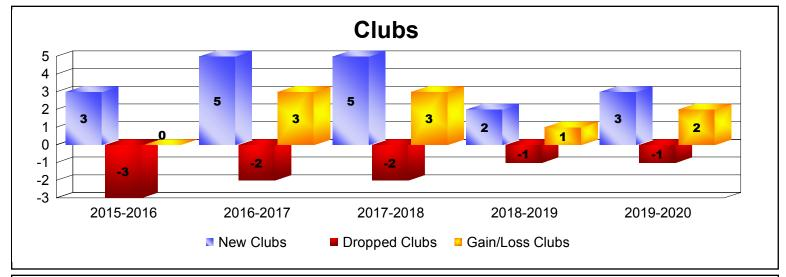
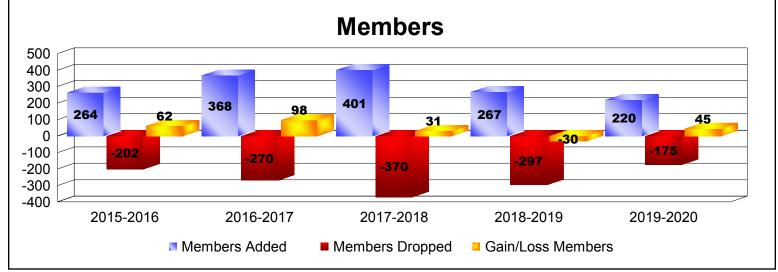
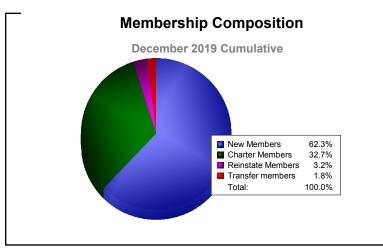
District 4 L3

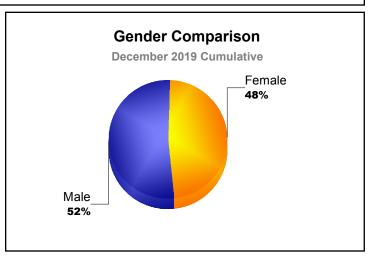
As of December 2019 Cumulative

Year	New Clubs	Dropped Clubs	Gain/ Loss Clubs	New Members	Charter Members	Reinstate Members	Transfer Members	Total Member Added	Total Members Dropped	Gain/ Loss Members
2015-2016	3	-3	0	162	90	3	9	264	-202	62
2016-2017	5	-2	3	218	126	13	11	368	-270	98
2017-2018	5	-2	3	228	152	12	9	401	-370	31
2018-2019	2	-1	1	180	72	12	3	267	-297	-30
2019-2020	3	-1	2	137	72	7	4	220	-175	45
Average	4	-2	2	185	102	9	7	304	-263	41









MBR0065 Page 1 of 1 1/6/2020 4:31:19AM